

prepared for

Talley Metals Technology, Inc.



Family-Owned and Operated Since 1930





Thank you for partnering with us

Thank you for partnering with ITU AbsorbTech as your industrial laundry supplier.

We provide cleaner, safer solutions for industry. During our 80 plus years in business we have expanded operations to become one of the largest independently owned and operated industrial laundries in the United States. Servicing our customers through Genuine Service Excellence remains our focus.

The team of professionals servicing your account is highly experienced with tenure unmatched in the industry. We build loyal relationships by listening to and following up on your needs.

We appreciate your business and look forward to continuing to service your facility.

Jim Leef

Owner and President

David Leef

Owner and Vice President

Family owned and operated since 1930

ITU AbsorbTech is owned and operated by the Leef family, now in its fourth generation of ownership. Brothers Jim and David Leef are committed to delivering superior service, obtaining the newest technologies, and remaining active in the community. Our environmentally preferred services include mats, garments, absorbents, towels, mops, gloves and first aid.



Icon marks members of the Genuine Service ExcellenceTM Team that services Talley Metals Technology, Inc.



Icon marks customized program reporting prepared for Talley Metals Technology, Inc.

Managed Programs at Talley Metals Technology, Inc.

Exceptional people dedicated to you

We have a long-standing tradition of delivering Genuine Service Excellence $^{\text{SM}}$ - exceptional quality people, products, and services that attract, win and retain long-term, loyal customers.

■ **Award-winning Training Program** - All employees become certified in Genuine Service Excellence or Production Excellence. Our training program was recently ranked with Coca Cola and UPS as one of the world's best.



The ITU AbsorbTech team that services Talley Metals Technology, Inc. is Genuine Service ExcellenceSM Certified.

- **Experienced and Team-oriented** Our service team boasts an average tenure of over 15 years. We have a culture of working together as a team to service your account.
- **Safety First** We follow strict adherence to your facility's safety requirements and take pride in our state awards recognizing a ITU AbsorbTech as a leader in safety excellence. **Our 2016 MOD rate (a key indicator of safety) is 0.65.**



Eric,Regional
District Manager





To become certified, our employees invest over 30 hours of training and professional development through AbsorbU, our award-winning training program.





Proactive Inventory Management

We manage Talley Metals Technology, Inc.'s inventory to ensure that product usage and inventory match current needs. We adjust inventory to match calendar and corporate seasonal adjustments to your program throughout the year, if necessary.

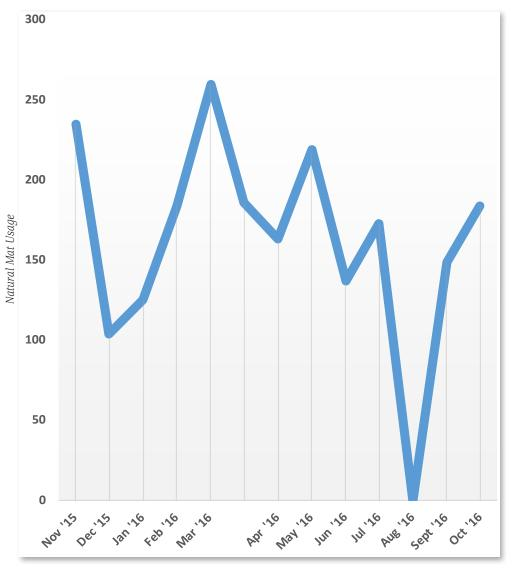
All adjustments made to inventory are authorized in writing by an authorized Talley Metals Technology, Inc. employee on a Customer Change Order.

The report pictured below summarizes the usage of SorbIts® Natural Mats at Talley Metals Technology, Inc.



Usage Report - Sorbits® Natural Mats

at Talley Metals Technology, Inc.



StraightUp™ Billing - no hidden fees

StraightUp! $^{\text{\tiny{IM}}}$ billing offers peace of mind so you can budget for the annual expense of your program. StraightUp! $^{\text{\tiny{IM}}}$ also saves time - you never have search for hidden or ancillary fees on your invoice.

- **No** automatic replacement charges (can add up to over 7% of inventory, or up to \$0.50 per towel, for example, with other programs).
- No hidden fees or surprises
- No unauthorized inventory charges



Cost History Report


Talley Metals Technology, Inc.

Year	Qtr	Total Amount	Sorblts®	Misc*
2016	3	128	128	0
2016	2	128	128	0
2016	1	170	170	0
2015	4	128	128	0
2015	3	135	134	1
2015	2	147	143	4
2015	1	196	190	6
2014	4	136	132	4
2014	3	222	217	5
2014	2	199	193	6
2014	1	148	143	5
2013	4	148	143	5
2013	3	148	143	5
2013	2	194	188	6
2013	1	139	135	4
2012	4	139	135	4
2012	3	139	135	4
2012	2	185	179	6
2012	1	135	131	4
2011	4	135	131	4
2011	3	201	197	4
2011	2	179	174	5
2011	1	131	128	3

Totals are dollar amounts shown as average weekly amounts (quarter total divided by 13 or 14 weeks).



Our commitment to uncompromising operator safety, environmental stewardship, and exceptional products and services through consistent training, process control and quality standards.



Route Service &
Sales Representative





Net Promoter Score for our service at **Talley Metals Technology, Inc.** (based on CQVR results)

About Net Promoter Score:

Net Promoter Score (NPS) is a proven method utilized by companies worldwide for measuring and improving loyalty. Across industries, a score of 69 is considered exceptional.

Measuring Our Performance at Talley Metals Technology, Inc.

Customer Quality Visitation Reports (CQVRs) help facilitate a conversation about your program. We take the comments and ratings seriously in order to measure and track how our customers value our solutions and services. Through this process we:

- Maintain healthy, regular communications with Talley Metals Technology, Inc.
- Learn about specific concerns so we can take action in a proactive manner.
- Measure our performance and adhere to ISO principles.
- Discuss additional solutions and programs that address Talley Metals Technology, Inc.'s operational needs.
- Recommend inventory adjustments based on Talley Metals Technology, Inc.'s current and projected business conditions.

Account Name Talkey Metals											
First Location # 725688-004	City	Me	Bee			·		State			and the second
Account Contact Name* Al James	Accou	nt Cor	ntact En	nail*	K	Jam	es e	car	tec	h.c	011
Route Service & Sales Rep. Travis Watkins	ITU A	bsorb	Tech En	ploy	ee	Eli	c /	Mart	50		
Include additional contact names and emails on reverse side											
1. CUSTOMER SERVICE											
How satisfied are you with	Not A	M All Sa	tisfied					Exti	remely	Satisfied	
Representatives? (Professionalism, Communication, Responsiveness)	1	2	3	4	5	6	7	8	9	(III	N/A
Customer Response Center?	1	2	3	4	5	6	7	8	9	(10)	>N/A
Delivery timeliness?	1	2	3	4	5	6	7	8	9	0	N/A
Invoicing System? Improvements/Actions Needed:		2	3	4	5	6	7	8	9	10	2 N/A
2. PRODUCTS Indicate current product usage: Y = Currently Used X = N	leed										
✓ Sorbits* Sorbits* Ultras Floo	r Protect	tion		Garn	nent Pr	ogran	1	Dir	ect Pr	urchase	3
		tion									3
Gloves Dust Control Filte	r Protect r Bags	tion			nent Pr				ect Pr		3
Gloves Dust Control Filte	r Bags	tion	risfied					Pirs	t Ald		
Gloves Dust Control Filte How satisfied are you with Product Performance?	Pags Not At	All Sat	3	Wasi 4	room 5	Service 6	ces [Firs Extra	at Ald	Satisfied	N/A
Gloves Dust Control Filte How satisfied are you with Product Performance? Current Quantities?	r Bags Not Al	ı All Sat		Wasi	nroom	Servic	es [Pirs	at Ald		N/A
Gloves Dust Control Filte How satisfied are you with Product Performance?	Pags Not At	All Sat	3	Wasi 4	room 5	Service 6	ces [Firs Extra	at Ald	Satisfied	N/A
How satisfied are you with Product Performance? Current Quantities? Include improvements/actions needed on reverse side	Not Al	All Sat	3	Wasi 4	room 5	Service 6	ces [Pirs Extra 8	st Ald emety 3	Satisfied	N/A
How satisfied are you with Product Performance? Current Quantities? Include Improvements/actions needed on reverse side 3. OVERALL PERFORMANCE	Not At	2 2	3	Wasi 4	5 5	Service 6	res [Pirs Extra 8	st Ald emety 3	Satisfied 10	N/A N/A
How satisfied are you with Product Performance? Current Quantities? Include improvements/actions needed on reverse side 3. OVERALL PERFORMANCE How likely are you to recommend to friends and colleague	Not At	2 2 2	3 3 ely 3	Wasi 4 4	15 5 5	Service 6	7 7 7	Firs Extra 8 8 8	st Ald emety 3 9 9	Satisfied 10	N/A 2 N/A 2 N/A
Filte How satisfied are you with Product Performance? Current Quantities? Include Improvements/actions needed on reverse side 3. OVERALL PERFORMANCE How likely are you to recommend to friends and colleague How likely are you to renew the service agreement?	Not Al	2 2 2 1 All Like 2	3 3 ely 3	4 4 4	5 5	Service 6 6 6	7 7 7 7	Firs Extra 8 8 8	st Ald emety 3 9 9	Satisfied 10	N/A N/A N/A N/A
Filte How satisfied are you with Product Performance? Current Quantities? Include improvements/actions needed on reverse side 3. OVERALL PERFORMANCE How likely are you to recommend to friends and colleague How likely are you to renew the service agreement? How would you rate our overall performance?	Not Al	2 2 2 1 All Like 2 2 2	3 3 ely 3	4 4 4 4	5 5 5	Service 6	7 7 7	Firs Extra 8 8 8	9 9 9	Satisfied 10	N/A 2 N/A 2 N/A
Filte Flow satisfied are you with Product Performance? Current Quantities? Include improvements/actions needed on reverse side 3. OVERALL PERFORMANCE How likely are you to recommend to friends and colleague How likely are you to renew the service agreement? How would you rate our overall performance?	Not Al	2 2 2 1 All Like 2 2 2	3 3 9 ely 3 3 3 3	4 4 4 4	5 5 5	Service 6 6 6	7 7 7 7	Firs Extra 8 8 8	9 9 9	Satisfied 10	N/A N/A N/A N/A
Pows Dust Control Filte Flow satisfied are you with Product Performance? Current Quantities? Include improvements/actions needed on reverse side 3. OVERALL PERFORMANCE How likely are you to recommend to friends and colleague How likely are you to renew the service agreement? How would you rate our overall performance? Would you like to visit one of our facilities? Yes	Not Al	2 2 2 1 All Like 2 2 2	3 3 9 ely 3 3 3 3	4 4 4 4	5 5 5	Service 6 6 6	7 7 7 7	Firs Extra 8 8 8	9 9 9	Satisfied 10	N/A N/A N/A N/A
Filte How satisfied are you with Product Performance? Current Quantities? Include improvements/actions needed on reverse side 3. OVERALL PERFORMANCE How likely are you to recommend to friends and colleague How likely are you to renew the service agreement? How would you rate our overall performance? Would you like to visit one of our facilities? Yes	Not Al	2 2 2 1 All Like 2 2 2	3 3 9 ely 3 3 3 3	4 4 4 4	5 5 5	Service 6 6 6	7 7 7 7	Firs Extra 8 8 8	9 9 9	Satisfied 10	N/A N/A N/A N/A
Gloves Dust Control Filte How satisfied are you with Product Performance? Current Quantities? Include improvements/actions needed on reverse side 3. OVERALL PERFORMANCE How likely are you to recommend to friends and colleague How likely are you to renew the service agreement? How would you rate our overall performance? Would you like to visit one of our facilities? Yes Include improvements/actions needed on reverse side.	Not All	2 2 2 4 All Lik 2 2 2 2 yes, v	3 3 ely 3 3 3 which or	4 4 4 4 4 4 4 4 4 4 4 4 4 4 4 4 4 4 4	5 5 5	Service 6 6 6 6 6 6	7 7 7 7	Firs Extra 8 8 8	St Ald 9 9 9 9	Satisfied (1) (1) (2) (3) (4) (5) (6) (7)	N/A N/A N/A N/A N/A N/A
Gloves Dust Control Filte How satisfied are you with Product Performance? Current Quantities? Include improvements/actions needed on reverse side 3. OVERALL PERFORMANCE How likely are you to recommend to friends and colleague How likely are you to renew the service agreement? How would you rate our overall performance? Would you like to visit one of our facilities? Yes Include improvements/actions needed on reverse side. 3. BUSINESS CLIMATE AT YOUR FACILITY	Not Al	2 2 2 4 All Lik 2 2 2 2 yes, v	3 3 ely 3 3 3 which or	4 4 4 4 4 4 4 4 4 4 4 4 4 4 4 4 4 4 4	5 5 5 5 5 5 5 5 5 5 5 5 5 5 5 5 5 5 5	Service 6 6 6 6 6 6	7 7 7 7	Firs Extra 8 8 8	St Ald 9 9 9 9	Satisfied 10	N/A N/A N/A N/A N/A N/A
Gloves Dust Control Filte How satisfied are you with Product Performance? Current Quantities? Include improvements/actions needed on reverse side 3. OVERALL PERFORMANCE How likely are you to recommend to friends and colleague How likely are you to renew the service agreement? How would you rate our overall performance? Would you like to visit one of our facilities? Yes Include improvements/actions needed on reverse side. 4. BUSINESS CLIMATE AT YOUR FACILITY Projected 3-month climate compared to previous 3 months	Not All No If	2 2 2 All Like 2 2 yes, v	3 3 3 ely 3 3 which or	4 4 4 4 4 4 4 4 4 4 4 4 4 4 4 4 4 4 4	5 5 5 5 5 S	Service 6 6 6 6 6 6 6 6 6 6 6 6 6 6 6 6 6 6 6	7 7 7	### ##################################	St Ald 9 9 9 Signif	Satisfied (1) (1) (2) (3) (4) (5) (5) (6) (7) (7) (7) (7) (7) (7) (7	N/A N/A N/A N/A N/A N/A
Gloves Dust Control Filte How satisfied are you with Product Performance? Current Quantities? Include Improvements/actions needed on reverse side 3. OVERALL PERFORMANCE How likely are you to recommend to friends and colleague How likely are you to renew the service agreement? How would you rate our overall performance? Would you like to visit one of our facilities? Yes Include Improvements/actions needed on reverse side. 3. BUSINESS CLIMATE AT YOUR FACILITY Projected 3-month climate compared to previous 3 months Order Volume	Not Ai	2 2 2 All Like 2 2 2 yes, v	3 3 3 sely 3 3 3 which or	4 4 4 4 4 4 4 4 4 4 4 4 4 4 4 4 4 4 4	5 5 5 5 5 5 5 5 5 5 5 5 5 5 5 5 5 5 5	6 6 6 6 6 6 6 6 6 6 6 6 6 6 6 6 6 6 6	7	Extra 8 8 8 8 8 8 8 8 8 8 8 8 8 8 8 8 8 8 8	st Ald 9 9 9 Signif 9	Satisfied (1) (1) (2) (3) (4) (5) (6) (7) (7) (7) (7) (7) (7) (7	N/A N/A N/A N/A N/A N/A
Gloves Dust Control Filte How satisfied are you with Product Performance? Current Quantities? Include Improvements/actions needed on reverse side 3. OVERALL PERFORMANCE How likely are you to recommend to friends and colleague How likely are you to renew the service agreement? How would you rate our overall performance? Would you like to visit one of our facilities? Yes Include Improvements/actions needed on reverse side. 3. BUSINESS CLIMATE AT YOUR FACILITY Projected 3-month climate compared to previous 3 months Order Volume Control Production Hours	I Bags Not All Not All Not II No II Significan I	2 2 2 2 2 2 2 2 2 2 2 2 2 2 2 2 2 2 2	3 3 3 sely 3 3 3 which or	4 4 4 4 4 4 4 4 4 4 4 4 4 4 4 4 4 4 4	5 5 5 5 5 5 5 5 5 5 5 5 5 5 5 5 5 5 5	6 6 6 6 6 6 6 6 6	7 7 7 7 7 7 7 7 7 7 7 7 7 7 7 7 7 7 7 7	Extra 8 8 8 8 8 8 8 8 8 8 8 8 8 8 8 8 8 8 8	st Ald 9 9 9 Signif 9 9 Signif	by Likely 10 10 10 10 10 10 10 10 10 10 10 10 10	N/A N/A N/A N/A N/A N/A N/A

Solid Waste Stream Elimination

We understand that waste reduction is important to Talley Metals Technology, Inc. Our programs have a measurable impact in pounds of solid waste eliminated from landfill. Through the use of SorbIts®, Talley Metals Technology, Inc.:

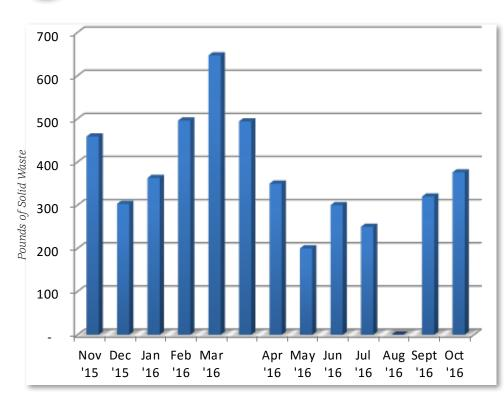
- Diverts non-hazardous fluids from landfills and the sewer systems.
- Supports ISO 14001 and other sustainability objectives by conserving water, air, and utilization of raw materials.
- Eliminates the need for costly solid waste disposal, manifesting and incineration.





Sustainability Impact of Sorbits®

at Talley Metals Technology, Inc.





Our Customer Response Center

- Empowered to answer questions and manage your requests quickly.
- Speak to a live, local person
- 85% of all customer requests fulfilled immediately
- Experienced team with average tenure of 18 years

888-729-4884 or CRC@ITUAbsorbTech.com

Family of Services

For over 80 years, ITU AbsorbTech has provided managed service programs for launderable, reusable textile products in support of cleaner, safer and more productive work environments.













It's a pleasure to provide Genuine Service Excellence to Talley Metals Technology, Inc!



Customer Response Center Team



Family-Owned and Operated Since 1930

888-729-4884 • ITUAbsorbTech.com

All our processing facilities are registered to **ISO 14001:2004**. South Bend processing facility also registered to **ISO 9001:2008**.

© 2016 ITU Absorb Tech. Inc. GSESUM (11-16